



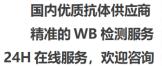
AQP5 Polyclonal Antibody

Catalog No	BYab-16382
Isotype	IgG
Reactivity	Human;Rat;Mouse;
Applications	WB;IHC;IF;ELISA
Gene Name	AQP5
Protein Name	Aquaporin-5
Immunogen	The antiserum was produced against synthesized peptide derived from human AQP5. AA range:194-243
Specificity	AQP5 Polyclonal Antibody detects endogenous levels of AQP5 protein.
Formulation	Liquid in PBS containing 50% glycerol, 0.5% BSA and 0.02% sodium azide.
Source	Polyclonal, Rabbit,IgG
Purification	The antibody was affinity-purified from rabbit antiserum by affinity-chromatography using epitope-specific immunogen.
Dilution	WB: 1/500 - 1/2000. IHC: 1/100 - 1/300. ELISA: 1/40000 IF 1:50-200
Concentration	1 mg/ml
Purity	≥90%
Storage Stability	-20°C/1 year
Synonyms	AQP5; Aquaporin-5; AQP-5
Observed Band	35kD
Cell Pathway	Apical cell membrane; Multi-pass membrane protein. Cell membrane; Multi-pass membrane protein. Cytoplasmic vesicle membrane; Multi-pass membrane protein. Hypotonicity increases location at the cell membrane. Phosphorylation decreases location at the cell membrane.
Tissue Specificity	Detected in skin eccrine sweat glands, at the apical cell membrane and at
	intercellular canaliculi (at protein level).
Function	intercellular canaliculi (at protein level). domain:Aquaporins contain two tandem repeats each containing three membrane-spanning domains and a pore-forming loop with the signature motif Asn-Pro-Ala (NPA).,function:Forms a water-specific channel. Implicated in the generation of saliva, tears, and pulmonary secretions.,similarity:Belongs to the MIP/aquaporin (TC 1.A.8) family.,
Function Background	domain:Aquaporins contain two tandem repeats each containing three membrane-spanning domains and a pore-forming loop with the signature motif Asn-Pro-Ala (NPA).,function:Forms a water-specific channel. Implicated in the generation of saliva, tears, and pulmonary secretions.,similarity:Belongs to the

Nanjing BYabscience technology Co.,Ltd

网址: www.njbybio.com 官方热线: 025-5229-8998 监督电话: 15950492658






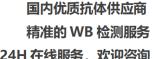


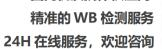
	secretions. AQP0, AQP2, AQP5, and AQP6 are closely related and all map to 12q13. [provided by RefSeq, Jul 2008],
matters needing attention	Avoid repeated freezing and thawing!
Usage suggestions	This product can be used in immunological reaction related experiments. For more information, please consult technical personnel.

Products Images

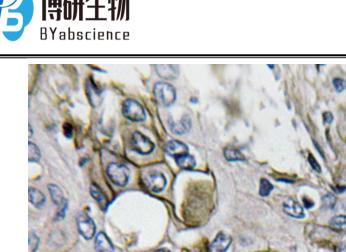


网址: www.njbybio.com 官方热线: 025-5229-8998 监督电话: 15950492658







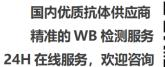


Immunohistochemistry analysis of AQP5 antibody in paraffin-embedded human lung carcinoma tissue.

Nanjing BYabscience technology Co.,Ltd

网址: www.njbybio.com 官方热线: 025-5229-8998 监督电话: 15950492658







Western blot analysis of lysate from HUVECcells, using AQP5 antibody.

AQP

Nanjing BYabscience technology Co.,Ltd