



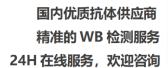
GPR89A/GPR89B Rabbit pAb

Catalog No	BYab-17906
Isotype	IgG
Reactivity	Human, Mouse
Applications	WB,IHC-P
Gene Name	GPR89A/GPR89B
Alternative Names	G protein-coupled receptor 89A/B; GPHR; GPR89; SH120; GPR89B; GPR89C; UNQ192
Research Field	-
Product Categories	Primary antibody
Host	Rabbit
Molecular Weight	Calculated MW: 53 kDa; Observed MW: 53 kDa
Clonality	Polyclonal Antibody
Clonality No.	-
Dilution	WB: 1/500-1/1000 IHC: 1/50-1/100
Immunogen	Synthetic peptide of human GPR89A/GPR89B
Purification	Affinity Purified
Conjugation	Unconjugated
Modification	Unmodified
Form	Liquid
Buffer System	pH 7.4 PBS, 0.05% NaN3, 40% Glycerol
Concentration	1 mg/ml
Purity	≥90%
Storage	Store at 4°C short term. Aliquot and store at -20°C long term. Avoid freeze/thaw cycles.
Background	Voltage dependent anion channel required for acidification and functions of the Golgi apparatus that may function in counter-ion conductance. Plays a role in lymphocyte development, probably by acting as a RABL3 effector in hematopoietic cells.

Nanjing BYabscience technology Co.,Ltd

网址: www.njbybio.com 官方热线: 025-5229-8998 监督电话: 15950492658







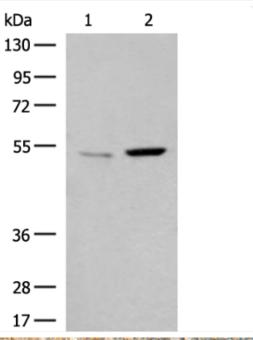
matters needing attention

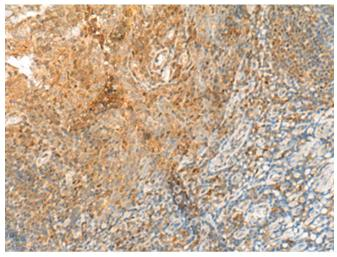
Avoid repeated freezing and thawing!

Usage suggestions

This product can be used in immunological reaction related experiments. For more information, please consult technical personnel.

Products Images





Nanjing BYabscience technology Co.,Ltd